205L x 32W x 43H



## **Electric Bolt Lock LK1201A 24V**


 $\epsilon$ 

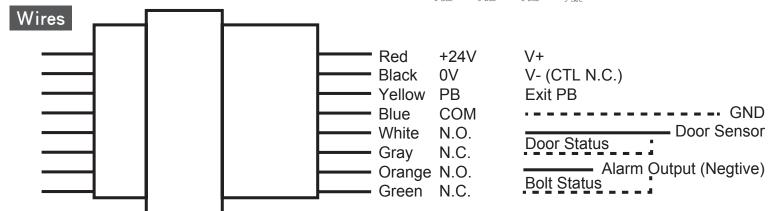
## Feature

The electric bolt lock, AR-1201A Fail Safe, featured with aluminum alloy housing is able to dissipate the heat effectively. It supports door status sensor and bolt position sensor functions. When the bolt is pried, it will send out alarm signal. One LED indicator will show the bolt position (Red: Unlocked / Green: Locked / Yellow Flashing: Bolt was damaged or pried)

#### Installation

- 1. Please note the distance between the lock body and striker plate should NOT exceed 8mm; otherwise, the bolt might not drop properly.
- 2. Installation Diagram (Please refer to the next page)
- 3. Operation delay time: 0 / 3 / 6 / 9 sec. (Default: 3 sec.)





## Specification

Voltage	24VDC			Face	
Current Drow	AR-1201A	Switch on	500mA	Plate	A D 4004A
Current Draw	Fail Safe	Normal on	180mA	(mm)	AR-1201A
Operating Temp.	0~50℃			Striker Plate	Fail Safe
Door Opened	Black Wire (Controller) and Yellow Wire			(mm)	
by	(Lock Exist PB)				40 (D: 4 )
Indicator	Bi-Color LED			Rolt (mm)	16 (Diameter) x

					40044.0	
Indicator	Bi-Color LEI	)		Bolt (mm)	16 (Diameter) x 1	6 (Throw)
by	(Lock Exist	PB)		,	40 (D: 4 ) 4	(TI )
Door Opened	Black Wire (	Controller) a	and Yellow Wire	(mm)		
Operating Temp.	0~50°C			Plate		104L x 25.5W x 5H
	0 <b>50</b> °0			Striker	Fail Safe	
Current Draw	Fail Safe	Normal on	180mA	(mm)	AR-1201A	

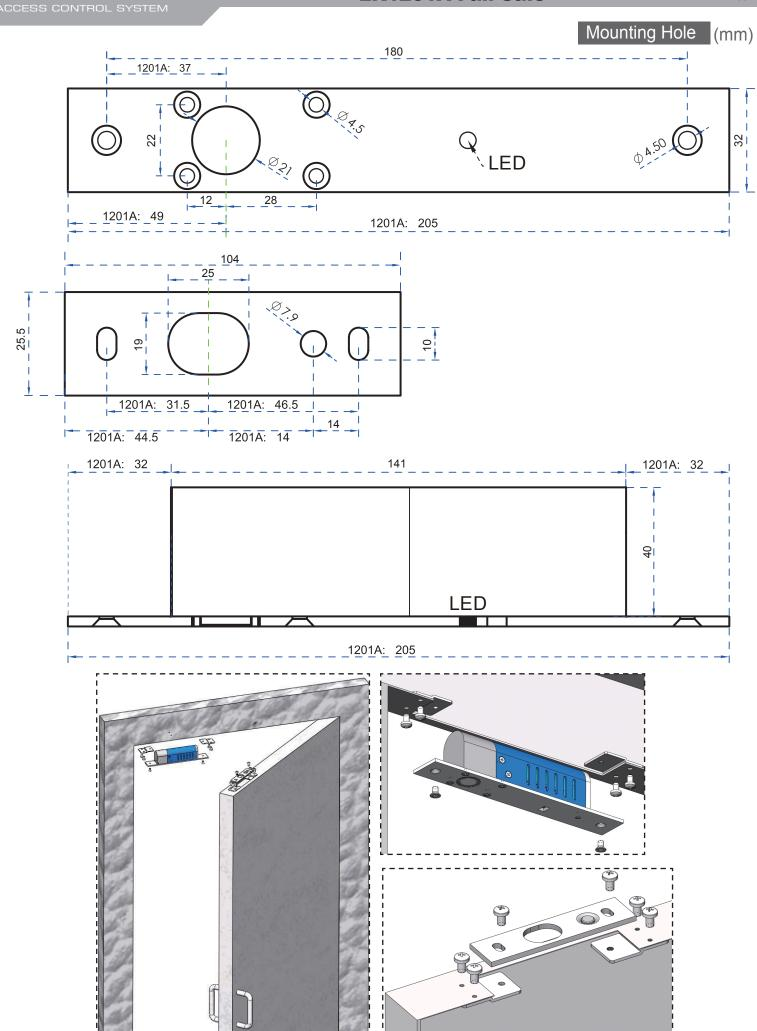
Balt Status	LED Indicator	1201A Status		
Bolt Status	LED Indicator	Door	Lock	
Stand-by (Power to lock)	LED lights up Red	Off	Off	
Delay Time Action	LED flashes Red once every 0.5 sec	On	Off	
Locked Well	LED lights up Green	On	Off	
Fail to Lock	LED flashes Red once every 0.5 sec	On	Off	
Keep Locking	LED flashes Red once every 0.5 sec	On	On	
Forced Entry (Alarm)	LED flashes Yellow once every 0.5 sec	On	On	
Remote Release (Exit PB)	LED lights up Red	Off	Off	

#### ■ Troubleshooting

- 1. After "Fail to lock", the bolt will enter into "Keep locking" mode and re-lock twice every 5 seconds. Users can push the door in the right position, and the bolt will automatically extend and locked.
- 2. Please check V(+) and V(-) wiring when LED doesn't light up.
- 3. If the bolt projects but chatters, please check whether the power supply is less than 1000mA (Voltage too low.)



# Electric Bolt Lock LK1201A Fail Safe





1141 Budapest, Fogarasi út 77.
Tel.: \*220-7940, 220-7814, 220-7959, 220-8881, 364-3428 Fax: 220-7940 Mobil: 30 531-5454, 30 939-9989

1095 Budapest, Mester utca 34.
Tel.: \*218-5542, 215-9771, 215-7550, 216-7017, 216-7018 Fax: 218-5542 Mobil: 30 940-1970, 20 949-2688

#### www.soyal.hu

E-mail: info@delton.hu Web: www.delton.hu